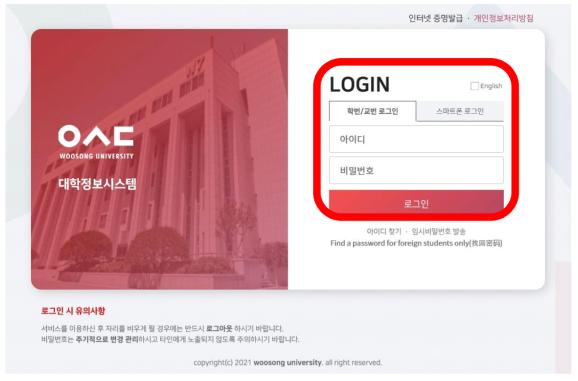
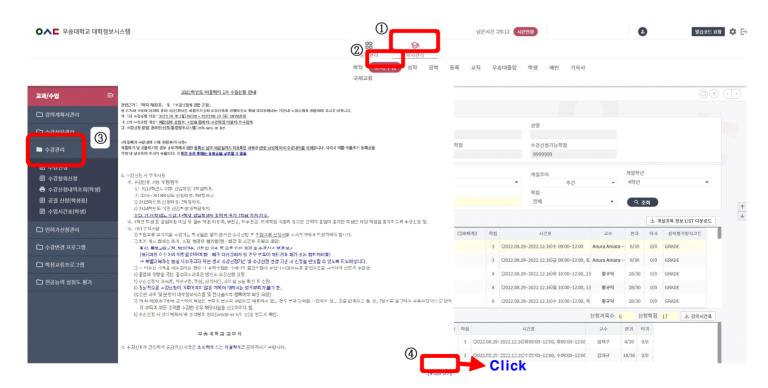
## **Online Course Registration Instruction**

#### 1. Info System Login (https://wsinfo.wsu.ac.kr)



**X** Log in with your ID and Password

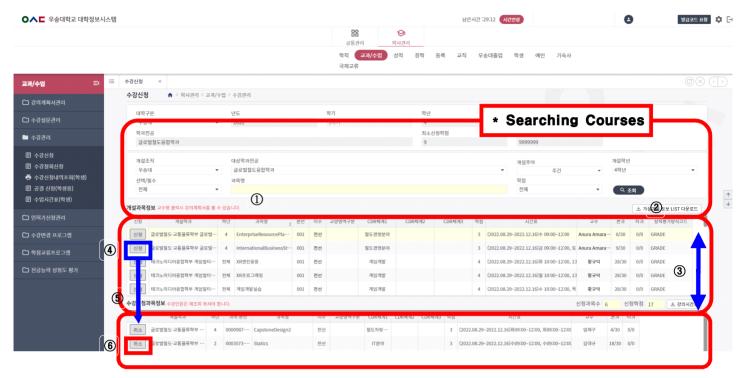
### 2. Check the Notice of Course Registration



- ① Click Undergraduate
- ② Click Course(교과/수업)
- ③ Click Course Management(수강관리)
- ④ Check the Notice of Course Registration and then Click 알림창 닫기

# Online Course Registration Instruction

## 3. Course Registration



- ① Write Course Name in 과목명
- ② Click Search(검색)
- 3 Select the course that you want to register
- ④ Click Apply(신청)
- 5 If the application is successful it will appear in the below box
- ⑥ (If you want to cancle registration, click 취소)